

Power Relay RM 2/3/7

- 2/3 pole 10/16A, 2 form C (CO) or 3 form C (CO) contacts
- Switching capacity up to 6000VA
- DC or AC coil
- **■** Mechanical indicator
- Push-to-test button
- Plug-in version, PCB terminals, chassis- or DIN-rail mount

Typical applications Elevator control, power supplies



F0163-B

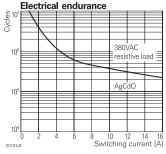


Approvals
VDE Cert. No. 40003144, UL E214025
Technical data of approved types on request

Contact Data	RM2	RM3	RM7
Contact arrangement	2 form C	3 form C	3 form C
	2 CO	3 CO	3 CO
Rated voltage		400VAC	
Max. switching voltage		440VAC	
Rated current	16A	10A	16A
Limiting making current, max. 20ms	40A	40A	40A
Switching power	6000VA	3800VA	6000VA
Contact material	ACdO,	AgCdO,	AgCdO
	AgNi90/10	in prep	aration
Min. recommended contact load		24VDC/100m/	A
Frequency of operation, with/withou	ıt load	960/6000h-1	
Operate/release time max., DC coil		15/10ms	
Bounce time max., DC coil, form A/	form B	4/10ms	

Contac	t ratings		
Туре	Contact	Load	Cycles
IEC 618	310		
RM20	C (CO)	16A, 400VAC, cosφ=1, 35°C	100x10 ³
RM22	C (CO)	16A, 400VAC, cosφ=1, DC-coil, 70°C	100x10 ³
RM22	C (CO)	16A, 400VAC, cosφ=1, AC-coil, 60°C	50x10 ³
RM30	C (CO)	10A, 400VAC, cosφ=1, 35°C	100x10 ³
RM70	C (CO)	16A, 400VAC, cosφ=1, 35°C	100x10 ³
UL 508			
RM2	A (NO)	16A, 277VAC, general purpose, 70°C	$30x10^3$
RM2	A (NO)	16A, 415VAC, resistive, 70°C	100x10 ³
RM20	A (NO)	10A, 48VDC, 50°C	$30x10^3$
RM3	C (CO)	10A, 415VAC, resistive, DC-coil, 70°C	100x10 ³
RM3	C (CO)	10A, 415VAC, resistive, AC-coil, 55°C	100x10 ³
RM30	A (NO)/B (NC)	10A, 277VAC, gen. purp., DC-coil, 70°C	$30x10^3$
RM30	A (NO)/B (NC)	10A, 277VAC, gen. purp., AC-coil, 55°C	$30x10^3$
RM7	A (NO)	16A, 415VAC, resistive, 50°C	100x10 ³
RM7	A (NO)/B (NC)	16A, 277VAC, general purpose, 50°C	30x10 ³

	Мах.	DC I	oad bi	reakin	g capa	city	
300		$V \cup V$	TNII		resistive	load	Cycles
200	\vdash	- \ 	VIV.	+	1 1 1 1 1 1 1	load	8
		N		√ 3 c	ontacts in	series	0
100	2 con	tacts in	series		+	\perp	10
		\pm	N			\rightarrow	- 11
		\dashv		\blacksquare		$\overline{}$	
□ 50 10		\pm	1 contac	r 1	[
DC voltage [VDC]							10
30							- 11
ಕ್ಷ 20	\vdash	+++		++	10 A	16 A	
9							
2 10							10
	0,1 0,2	2 0,	5 1	2	5 10	20	
S0197-0					DC curr	ent [A]	S018



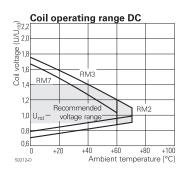
Contact Data (continued)	RM2	RM3	RM7
Mechanical endurance			
DC coil	20)x10 ⁶ operatio	ns
AC coil	20)x10 ⁶ operatio	ns

Coil Data		
Coil voltage range	6 to 220VDC	
-	6 to 400VAC	
Operative range, IEC 61810	2	
Coil insulation system according UI	class 130 (B)	

Coil versions, DC coil

		Coil code	€	Rated	Coil	Rated coil
STD	LED	PD ³⁾	LED+	voltage	resistance	power
	bipolar		PD ³⁾	VDC	$\Omega \pm 10\%^{1)2)}$	W
Coil ve	ersions,	DC coil,	RM2, RM3			
006	L06	0A6	LA6	6	32	1.1
012	L12	0B2	LB2	12	110	1.3
024	L24	0C4	LC4	24	475	1.2
048	L48	0E8	LE8	48	2000	1.2
060	L60	0G0	LG0	60	2850	1.3
110	M10	1B0	MB0	110	100001)	1.2
221	N21	2C1	NC1	220	400002)	1.2
Coil ve	ersions,	DC coil,	RM7			
006	L06	0A6	LA6	6	24	1.5
012	L12	0B2	LB2	12	86	1.7
024	L24	0C4	LC4	24	345	1.7
048	L48	0E8	LE8	48	1340	1.7
060	L60	0G0	LG0	60	2200	1.6
110	M10	1B0	MB0	110	7300	1.7
221	N21	2C1	NC1	220	300002)	1.6
Operat	e voltage	, DC coil		75% of	rated coil volta	age
Releas	e voltage	, DC coil		10% of	rated coil volta	age
1) Coil re	esistance +	12%, 2) Co	il resistance +	15%		

- 3) Protection diode PD; standard polarity: +A1 / -A2
- All figures are given for coil without pre-energization, at ambient temperature +23°C



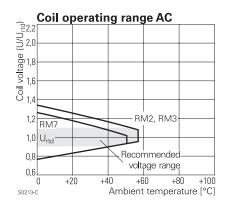


Power Relay RM 2/3/7 (Continued)

Coil [Data (c	ontinued)				
Coil v	arcione	, AC coil				
Coil c		Rated	Operate	Release	Coil	Rated coil
STD	LED	voltage	voltage	voltage	resistance	power
			50/60Hz	50/60Hz		50/60Hz
		VAC	VAC	VAC	$\Omega \pm 10\%^{1)2)}$	VA
Coil ve	ersions	, AC-coil, R	M2, RM3			
506	R06	6	4.8/5.1	1.8	5.3	2.29/1.98
512	R12	12	9.6/10.2	3.6	24	2.19/1.86
524	R24	24	19.2/20.4	7.2	86	2.26/ 1.95
548	R48	48	38.4/40.8	14.4	345	2.28/1.97
560	R60	60	48.0/51.0	18.0	544	2.27/1.96
615	S15	115	92.0/97.8	34.5	2000	2.37/2.00
730	T30	230	184.0/195.5	69.0	83001)	2.32/ 1.96
900	V00	400	320.0/340.0	120.0	27500 ²⁾	2.31/1.96
Coil ve	ersions	, AC-coil, R	M7			
506	R06	6	4.8/5.1	1.8	4.7	2.86/2.36
512	R12	12	9.6/10.2	3.6	19.5	2.71/2.27
524	R24	24	19.2/20.4	7.2	80	2.62/2.00
548	R48	48	38.4/40.8	14.4	320	2.60/2.17
560	R60	60	48.0/51.0	18.0	500	2.62/2.20
615	S15	115	92.0/97.8	34.5	1850	2.65/2.22
730	T30	230	184.0/195.5	69.0	7500	2.69/ 2.26
900	V00	400	320.0/340.0	120.0	23500 ²⁾	2.61/2.20

 $^{^{1)}}$ Coil resistance ±12%, $^{2)}$ Coil resistance ±15%

All figures are given for coil without pre-energization, at ambient temperature +23°C



Insulation Data	RM2	RM3	RM7	
Initial dielectric strength				
between open contacts	1500Vrms	1500Vrms	1500Vrms	
between contact and coil	2500Vrms	2500Vrms	2500Vrms	
between adjacent contacts	2500Vrms	2500Vrms	2500Vrms	
Initial surge withstand voltage				
between contact and coil	5000V	4000V	4000V	
Clearance/creepage				
between contact and coil		≥4.0/14.9mm		
between adjacent contacts	≥6.1/7.3mm			
Material group of insulation parts		Illa		

Other Data	RM2	RM3	RM7
Material compliance: EU	RoHS/ELV, China RoHS	S, REACH,	Halogen content
	refer to the Product Co	mpliance S	Support Center at
	www.te.com/custome	rsupport/ro	hssupportcenter

Ambient temperature			
for mounting/handling		-20 to 40°C	
in operation			
DC coil	-40 to 70°C	-40 to 70°C	-40 to 60°C
AC coil	-40 to 60°C	-40 to 55°C	-40 to 50°C
Cold storage, IEC 60068-2-1		16h/-40°C	
Dry heat, IEC 60068-2-2		16h/+85°C	
Damp heat cyclic, IEC 60068-2-3	0, Db, Variant	112/12h +25	/+55°C
Category of environmental protect	tion		
IEC 61810	RT	l - dust protec	cted
Vibration resistance (functional)			
form A (NO)/form B (NC)	5/2g	5/2g	12/4g
Terminal type	PO	CB-THT, plug-	-in,
		quick-connec	t
Cover retention, pull/push force		100/100N	
Weight		81g	
Resistance to soldering heat THT			
IEC 60068-2-20		270°C/10s	
Packaging unit		10/25 pcs.	

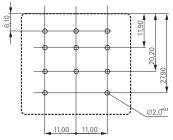
Accessories

For details see datasheet Accessories Power Relay RM

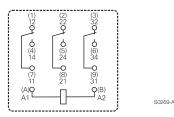
Note: indicated contact ratings and electrical endurance data for direct wiring of relays (according IEC 61810-1); for relays mounted on sockets deratings may apply.

PCB layout / terminal assignment

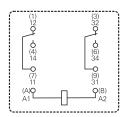
Bottom view on pins



3 form C (CO) contacts



2 form C (CO) contacts

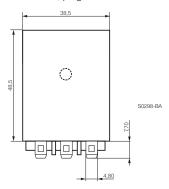





Power Relay RM 2/3/7 (Continued)

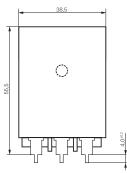
Dimensions

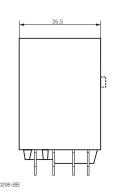
Plain cover, plug-in version



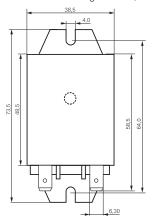


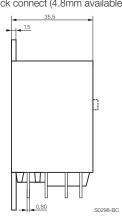
PCB version



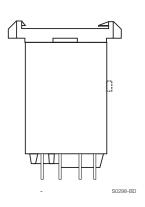


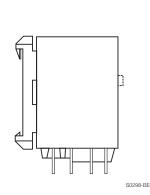
Cover with mounting brackets, 6.3mm quick connect (4.8mm available)





Cover with DIN-snap-on attachement (6.3mm quick connect only) horizontal vertical





Product code structure

Typical product code

7

RM

2

730

RM Power Relay RM 2/3/7 Contact arrangement

- 2 form C contacts (2 CO contacts), 16A
 - 3 form C contacts (3 CO contacts), 10A
- 3 form C contacts (3 CO contacts), 16A

Version

Туре

- 0 AgCdO, without test button
- AgCdO, with test button
- AgNi 90/10, without test button
- AgNi 90/10, with test button

Enclosure

- 2 Plain cover, 4.8mm quick connect terminals
- 3 Cover with mounting brackets, 4.8mm quick connect terminals
- Cover with mounting brackets, 6.3mm quick connect terminals
- PCB version
- Cover with DIN-snap-on attachment, horizontal, 6.3mm quick connect terminals
- Cover with DIN-snap-on attachment, vertical, 6.3mm quick connect terminals

Coil

Coil code: please refer to coil versions table



Power Relay RM 2/3/7 (Continued)

Product code	Contacts	Version	Enclosure	Coil	Coil	Part number
RM202024	2 form C	Without	Plain cover	DC coil	24VDC	8-1393149-2
RM202524	2 CO contacts	test button	quick c. 4.8mm	AC coil	24VAC	1-1393146-9
RM202615	16 A				115VAC	2-1393146-0
RM202730					230VAC	1-1393148-4
RM203024			Mounting brackets	DC coil	24VDC	1-1393148-6
RM203524			quick c. 4.8mm	AC coil	24VAC	2-1393146-5
RM203615					115VAC	2-1393146-6
RM203730					230VAC	2-1393146-8
RM205024			Mounting brackets	DC coil	24VDC	2-1393146-9
RM205524			guick c. 6.3mm	AC coil	24VAC	3-1393146-0
RM205615					115VAC	3-1393146-1
RM205730					230VAC	3-1393146-2
RM207024			PCB version	DC coil	24VDC	3-1393146-3
RM207615			1 GB version	AC coil	115VAC	8-1393149-5
RM207730				AO COII	230VAC	3-1393146-4
RM208024			DIN-snap-on	DC coil	24VDC	3-1393146-5
RM208730			horizontal	AC coil	230VAC	8-1393149-6
RM209730		14.00	DIN vertical		230VAC	3-1393146-6
RM232024		With	Plain cover	DC coil	24VDC	3-1393146-8
RM232524		test button	quick c. 4.8mm	AC coil	24VAC	3-1393146-9
RM232615					115VAC	4-1393146-0
RM232730					230VAC	3-1393107-4
RM233024			Mounting brackets	DC coil	24VDC	3-1393107-5
RM233615			guick c. 4.8mm	AC coil	115VAC	4-1393146-2
RM235024			Mounting brackets	DC coil	24VDC	8-1393149-8
RM235730			quick c. 6.3mm	AC coil	230VAC	4-1393146-5
				AC COII		
RM239730	0.6	\	DIN vertical	DO:	230VAC	4-1393148-7
RM302024	3 form C	Without	Plain cover	DC coil	24VDC	8-1393149-9
RM302524	3 CO contacts	test button	quick c. 4.8mm	AC coil	24VAC	5-1393146-3
RM302615	10 A				115VAC	5-1393146-4
RM302730					230VAC	5-1419150-3
RM303024			Mounting brackets	DC coil	24VDC	6-1393148-4
RM303615			guick c. 4.8mm	AC coil	115VAC	5-1393146-5
RM303730					230VAC	5-1393146-7
RM307024			PCB version	DC coil	24VDC	7-1393148-2
RM307730			1 OB VOISION	AC coil	230VAC	5-1393146-9
RM332024		With	Plain cover	DC coil	24VDC	9-1393149-2
RM332524		test button	quick c. 4.8mm	AC coil	24VAC	9-1393149-3
RM332730			14 11 0010	50 "	230VAC	9-1393149-4
RM333024			Mount. br. QC4.8	DC coil	24VDC	9-1393149-6
RM335730			Mount. br. QC6.3	AC coil	230VAC	6-1393107-1
RM338730			DIN horizontal		230VAC	7-1393148-7
RM339730			DIN vertical		230VAC	6-1393107-2
RM702024	3 form C	Without	Plain cover	DC coil	24VDC	8-1393146-5
RM702524	3 CO contacts	test button	guick c. 4.8mm	AC coil	24VAC	1393844-9
RM702615	16 A	1001.001.001.			115VAC	1-1393844-0
RM702730	1071				230VAC	1-1393844-1
RM703024			Mounting brackets	DC coil	24VDC	1-1393844-2
RM703524			quick c. 4.8mm	AC coil	24VAC	9-1393146-1
RM703615					115VAC	9-1393146-2
RM703730					230VAC	9-1393146-4
RM705024			Mounting brackets	DC coil	24VDC	9-1393146-6
RM705524			quick c. 6.3mm	AC coil	24VAC	9-1393146-7
RM705615					115VAC	1-1393844-4
RM705730					230VAC	1-1393844-5
RM707024			PCB version	DC coil	24VDC	9-1393146-8
RM707524				AC coil	24VAC	1393147-1
RM707730				, 5011	230VAC	1393147-2
RM708024			DIN horizontal	DC coil	24VDC	1393147-4
RM708730				AC coil	230VAC	1-1419136-0
			quick c. 6.3mm			
RM709024			DIN vertical	DC coil	24VDC	2-1393149-2
RM709730		14.001	51.	AC coil	230VAC	1393147-5
RM732024		With	Plain cover	DC coil	24VDC	1-1393844-7
RM732524		test button	quick c. 4.8mm	AC coil	24VAC	1-1393147-0
RM732615					115VAC	1-1393147-1
RM732730					230VAC	1-1393844-8
RM733730			Mount.br. QC 4.8		230VAC	1-1393147-5
RM735024			Mounting brackets	DC coil	24VDC	3-1393149-6
RM735524			quick c. 6.3mm	AC coil	24VAC	3-1393149-7
RM735730			quion o. o.omini	/ (O COII	230VAC	4-1393149-1
			PCB version		230VAC 230VAC	
RM737730				DO!!		2-1393147-0
RM738024			DIN-snap-on	DC coil	24VDC	2-1393844-0
RM738730			horizontal	AC coil	230VAC	2-1393147-2
RM739024			DIN-snap-on	DC coil AC coil	24VDC 230VAC	4-1393149-5
RM739730			vertical			2-1393844-2

Mouser Electronics

Authorized Distributor

Click to View Pricing, Inventory, Delivery & Lifecycle Information:

TE Connectivity: 8-1393146-5 RM702024